

FUTURE PENN 1 34<sup>™</sup> STREET PLAZA AND ENTRANCE

## PENN 1

## BUILDING WIDE RENOVATION + AMENITIES

Punctuating the Manhattan skyline, PENN 1 is a Class-A, 55-story tower of over 2.5 million square feet, providing breathtaking 360-degree views of the entire city and direct access to Penn Station and Moynihan Train Hall.

We have completed a building-wide redevelopment of PENN 1 that includes over 160,000 SF of amenities and all new retail, featuring:

- A dramatic lobby with double-height ceilings surrounded by new landscaped plazas
- Grand social stair and bleacher seats
- Full-service restaurant, bar, and private dining rooms
- All new ground floor retail including a curated grab & go, coffee bar and multiple restaurant offerings
- Tenant library and work lounges
- 80,000 SF of flexible workspace
- 20,000 SF of conference space
- 35,000 SF wellness and fitness center



### PENN 1 DEVELOPMENT 34TH STREET LOBBY

34TH STREET LOBBY AND STAIR LEADING UP TO THE NEW SOCIAL STAIR



OFFICE HOURS LOBBY LOUNGE





34TH STREET LOBBY LOOKING NORTH










# 33RD STREET LOBBY



33RD STREET PLAZA AND ENTRANCE









OFFICE HOURS - A GOURMET GRAB AND GO











# ALL NEW CURATED FOOD + BEVERAGE

#### THE LANDING

The Landing serves as the center of PENN 1 for gathering, socializing, dining, cocktailing, and coworking. The restaurant features chic yet comfortable options for public and private dining, catered workspaces, and entertaining.

#### OFFICE HOURS

Office Hours is a gourmet grab and go dining experience featuring abundant selections of coffees, teas, soups, sandwiches, salads, and premium office snacks.





## THE LANDING




















# WorkLife OFFICE SUITES

by INDUSTRIOUS

At WorkLife Office Suites, our workplaces are so much more than spaces. With over 80,000 SF of flexible workspace, our full-service memberships include everything teams need to keep their businesses running, without breaking to make another cup of coffee or having to pay extra for color printing.









## WorkLife

#### HEALTH

by 🕁 COLUMBIA

WorkLife Health, in partnership with Columbia, offers expanded services where clinicians can screen, diagnose and treat customers and provide follow-up care for chronic conditions as well as provide services for minor injuries and illnesses, immunizations and annual exams.














# LOBBY CAFE


PENN 2 will offer a grab & go cafe at the top of the escalators on the Second Floor.

GRAB & GO CAFE





GRAB & GO CAFE ADJACENT TO MAIN LOBBY DESK





## SECOND FLOOR AMENITY LOUNGE

A tenant amenity lounge will also serve as a pre-function space for the 280-person Town Hall.

The lounge will be complemented by a reservable conference room, an adjacent landscaped outdoor garden and a green room to support Town Hall events.

## TOWN HALL

The Town Hall is designed to accommodate a range of large format events including: investor conferences, product launches, screenings and banquets.




#### PRESENTATION SETTING



#### PRESENTATION SETTING

#### PRESENTATION SETTING (PRIVATE MODE)










SOCIAL STAIR SETTING

BANQUET SETTING





#### ROOFTOP TENANT LOUNGE









