875 SIXTH AVE NEW YORK, NY



ELEVATED & EXCLUSIVE RETAIL

Ground Floor & 2nd Floor Retail Opportunity

2ND FLOOR RETAIL FLOOR SIZE: 11,765 SF CEILING SLAB HEIGHT: 11' 3" CEILING BEAM HEIGHT: 10'

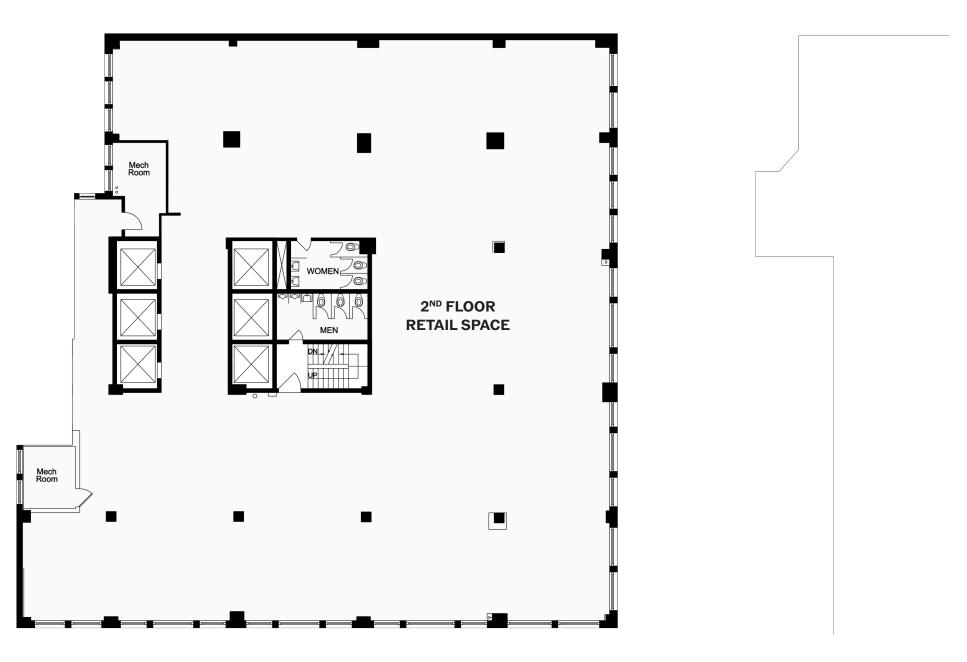


Exclusive retail opportunity at One NoMad with an elevated presence and private entrance on 6th Ave and luxe, custom build out.

In the heart of NoMad—where the new Penn District meets the vibrant Broadway corridor, Chelsea and Koreatown. Make your next big move to the most dynamic NYC neighborhood. **FLOOR PLANS**



2ND FLOOR RETAIL 11,765 SF 11' 3" SLAB HEIGHT 10' BEAM HEIGHT



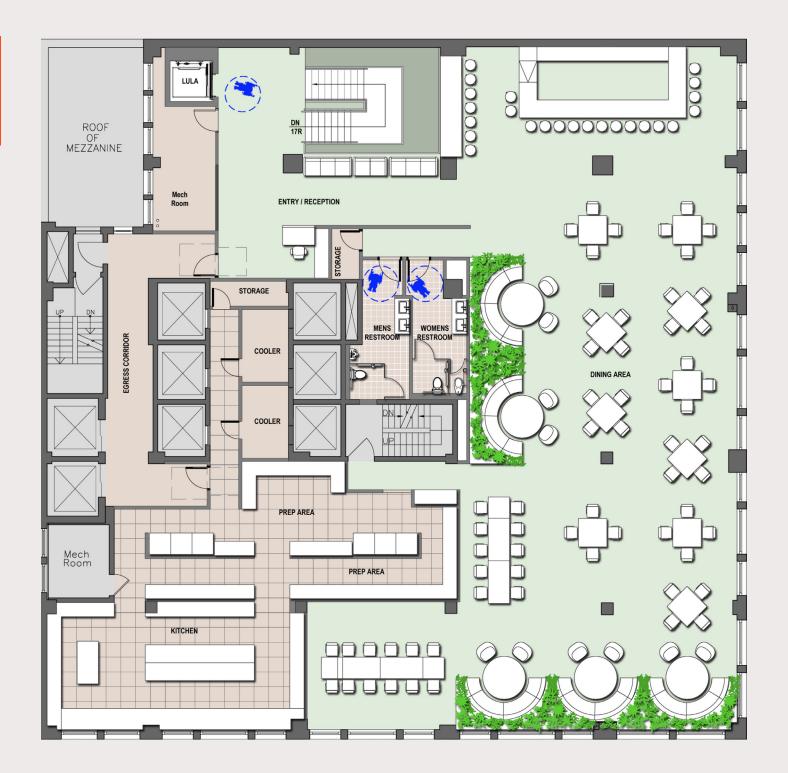


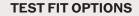
DINING SEATS

17 TABLES

24 BAR STOOLS

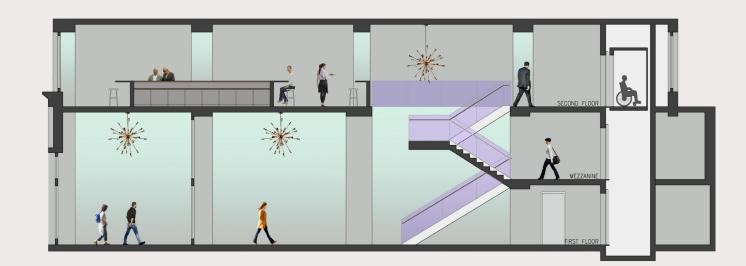
8 RECEPTION SEATS

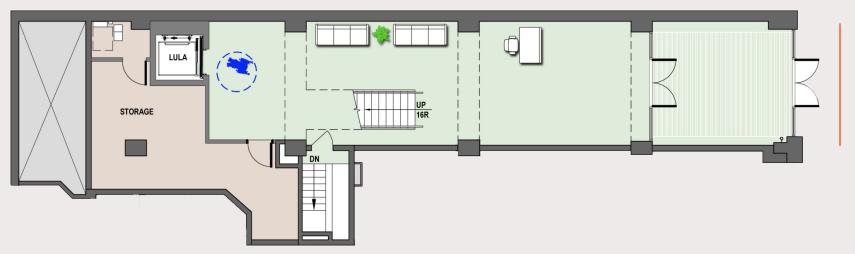




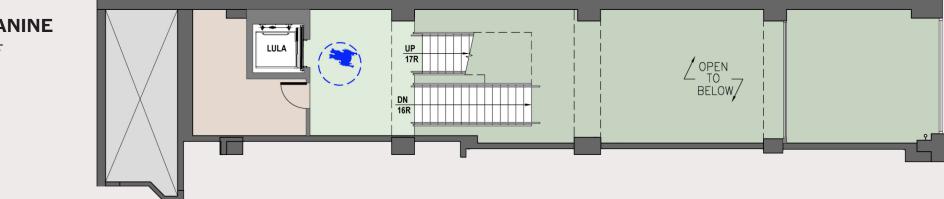


2ND FLOOR RETAIL 11,765 SF 11' 3" SLAB HEIGHT 10' BEAM HEIGHT





GROUND RETAIL 1806 SF 14' SIDEWALK FRONTAGE 17' 2" SLAB HEIGHT 16' 3" BEAM HEIGHT



MEZZANINE 506 SF



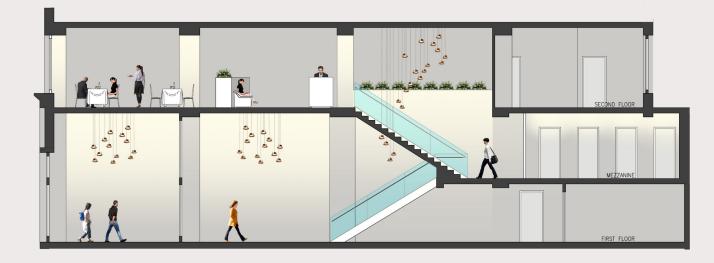
5 RECEPTION SEATS

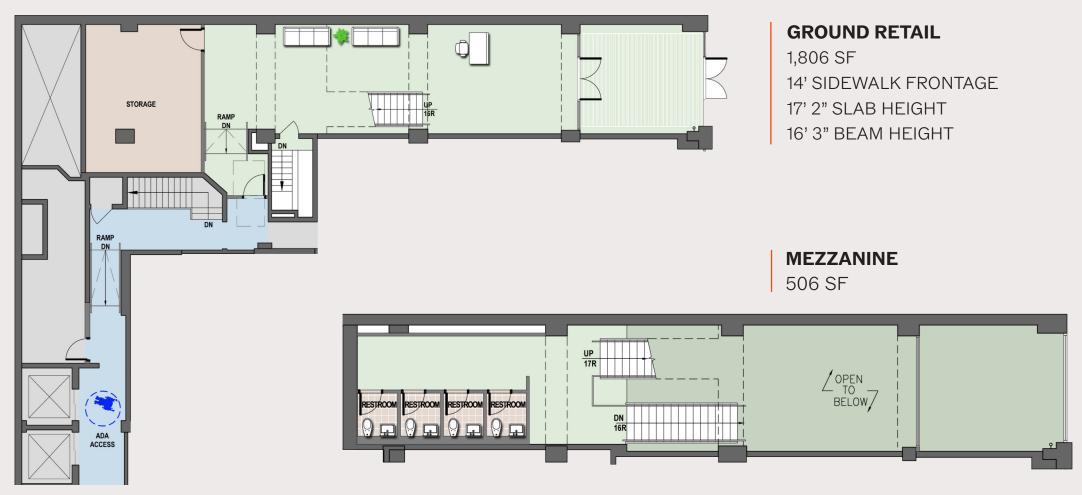



TEST FIT OPTIONS



2ND FLOOR RETAIL SPACE 11,765 SF 11' 3" SLAB HEIGHT 10' BEAM HEIGHT







LOCATION & NEIGHBORHOOD

EASY TO GET TO. HARD TO LEAVE.

Once you're here, you'll be in good company with hot restaurants like Zaytina, The Flatiron Room, and Skirt Steak; lively bars like The Ivory Peacock and Oscar Wilde; and trendy hotels like The Ritz-Carlton and Virgin Hotels.

Find yourself at the center of unparalleled transportation links that make getting to the heart of NYC's most vibrant new neighborhood a breeze.



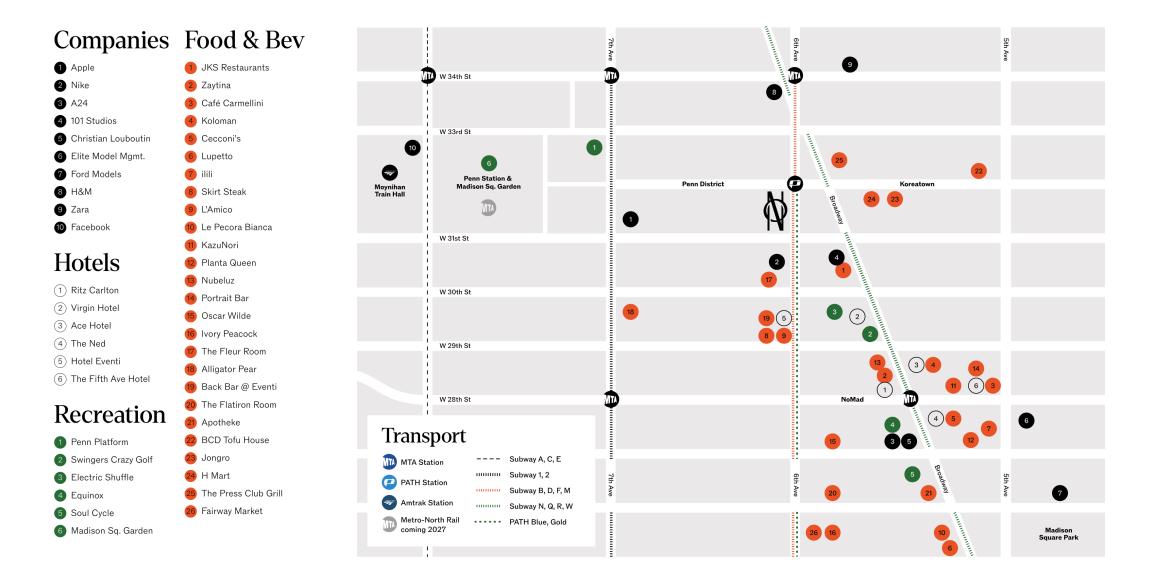
within a 10 minute walk


15 TRAINS & TRAINS PORATION

within a 10 minute walk

6 LUXURY HOTELS

within a 10 minute walk





LOCATION & NEIGHBORHOOD





