220E42 ARCHITECTURALLY DISTINCT. HISTORICALLY SIGNIFICANT.



OPPORTUNITY HIGHLIGHTS

- Steps to Grand Central and top restaurants
- Landmarked lobby
- Stunning river and city views
- Exceptional outdoor space


- 8,900 14,000 RSF tower floors
- 2,900 14,000 RSF high-end pre-builts
- 100,000 RSF block opportunity
- Robust infrastructure

STACK PLAN






GLASS-FRONT OFFICES



AND CONFERENCE ROOMS



UPSCALE PANTRIES



HIGH-END FINISHES



STUNNING OUTDOOR SPACE



SPECTACULAR VIEWS

I ELE EINI

1111 1111 1111 120

TABLE TARE TO

IF

THUR

RE

日前

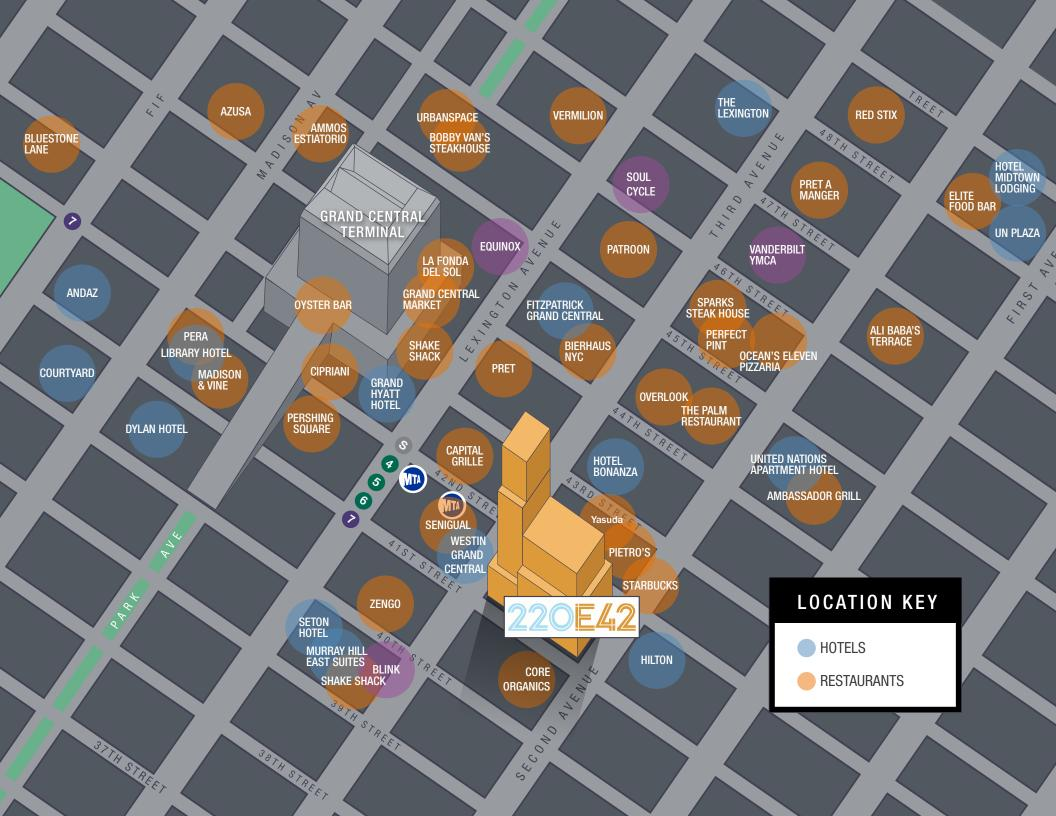
調査

自当



CLASSIC & CONVENIENT





BUILDING SPECS

LOCATION	42nd Street between 2nd and 3rd Avenue 1930-Tower; 1959- annex and low rise addition		ELEVATORS	Twenty-three (23) passenger elevators; three (3) freight elevators Loading dock located on 41st Street
YEAR BUILT				
BUILDING SIZE	1,169,582 rsf		HVAC/ SUPPLEMENTAL COOLING	Water-cooled central plant system with 2,500 tons of capacity. Hours M - F 8am - 6pm, Sat 8am - 1pm Supplemental condenser water available for tenant use 120/208-volt, three (3) phase service; electrical closet
BUILDING HEIGHT	Thirty-seven (37) Floors			
BUILDING CONSTRUCTION	Concrete-encased steel Facade: White and red glazed brick and mortar Lobby: Landmark lobby, including revolving 12' globe, display of weather instruments in elegant bronze Center core			in floors 1-37
			ELECTRIC	Cummins diesel-fueled 520 Amp Emergency life safety generator Recently upgraded Firecom Class E System
FLOOR LAYOUT			LIFE/SAFETY	24/7 security guards with turnstile access control CCTV surveillance throughout lobby, loading dock
FLOOR SIZES	Floors 2-9 Floors 10-14 Floors 15-18 Floors 19-33 Floors 34-37	64,000 - 73,000 rsf 50,000 rsf 30,000 rsf 13,000 rsf 7,500-10,000 rsf		and entrance ways
FLOOR SIZES			SECURITY/ACCESS	Messenger center on premises
			TELECOM/CABLE	Verizon, Zayo, AT&T, Cogent Communications, Broadview Networks, Sprint, Spectrum, Teleport Communications and Level 3
FLOOR LOADS	Floor 2 Floors 3-6 Floors 7-10 Floor 11 Floor 12 Floors 13-14 Floors 15-18 Floor 19 Floors 20-36 Floor 37	195 lbs per rsf 165 lbs per rsf 50 lbs per rsf 220 lbs per rsf 110 lbs per rsf 210 lbs per rsf 100 lbs per rsf 60 lbs per rsf 75 lbs per rsf	TRANSPORTATION	1.5 blocks east of Grand Central Station. Easy access to the Queens-Midtown Tunnel
			COLUMNISPACING	21'

COLUMN SPACING 24'